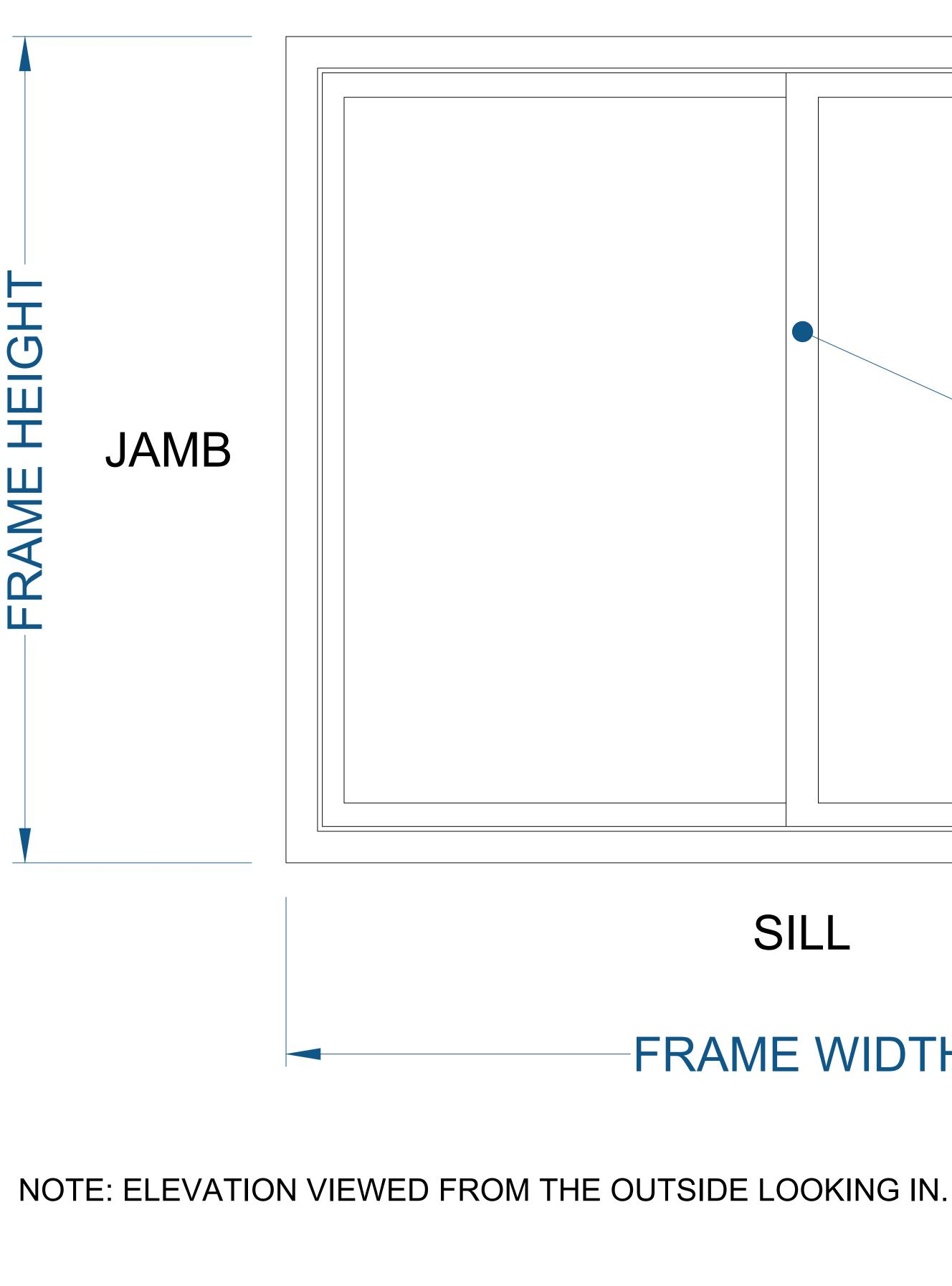
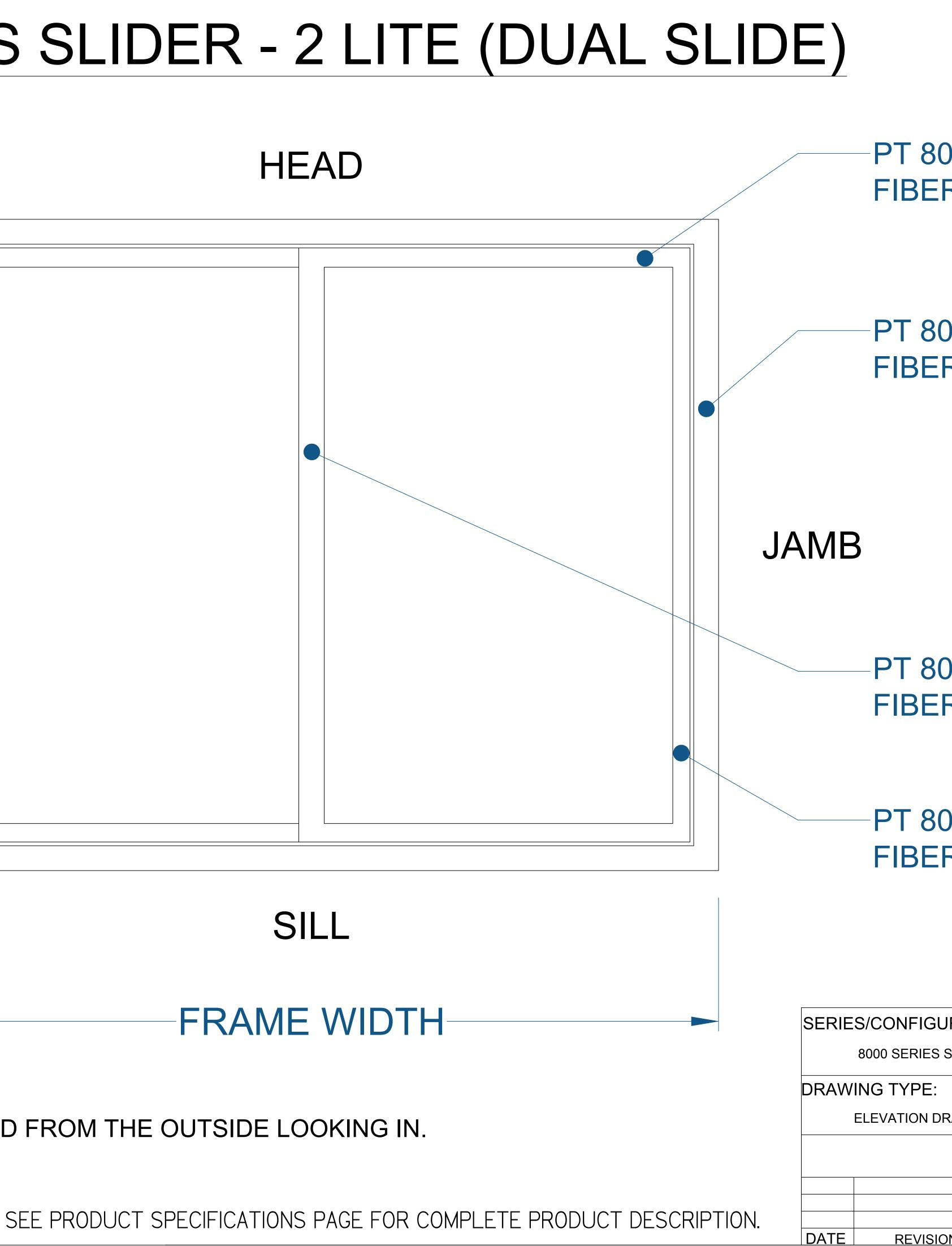
8000 SERIES SLIDER - 2 LITE (DUAL SLIDE) (ELEVATION DRAWING)





PT 8002 TYP. FIBERGLASS SASH

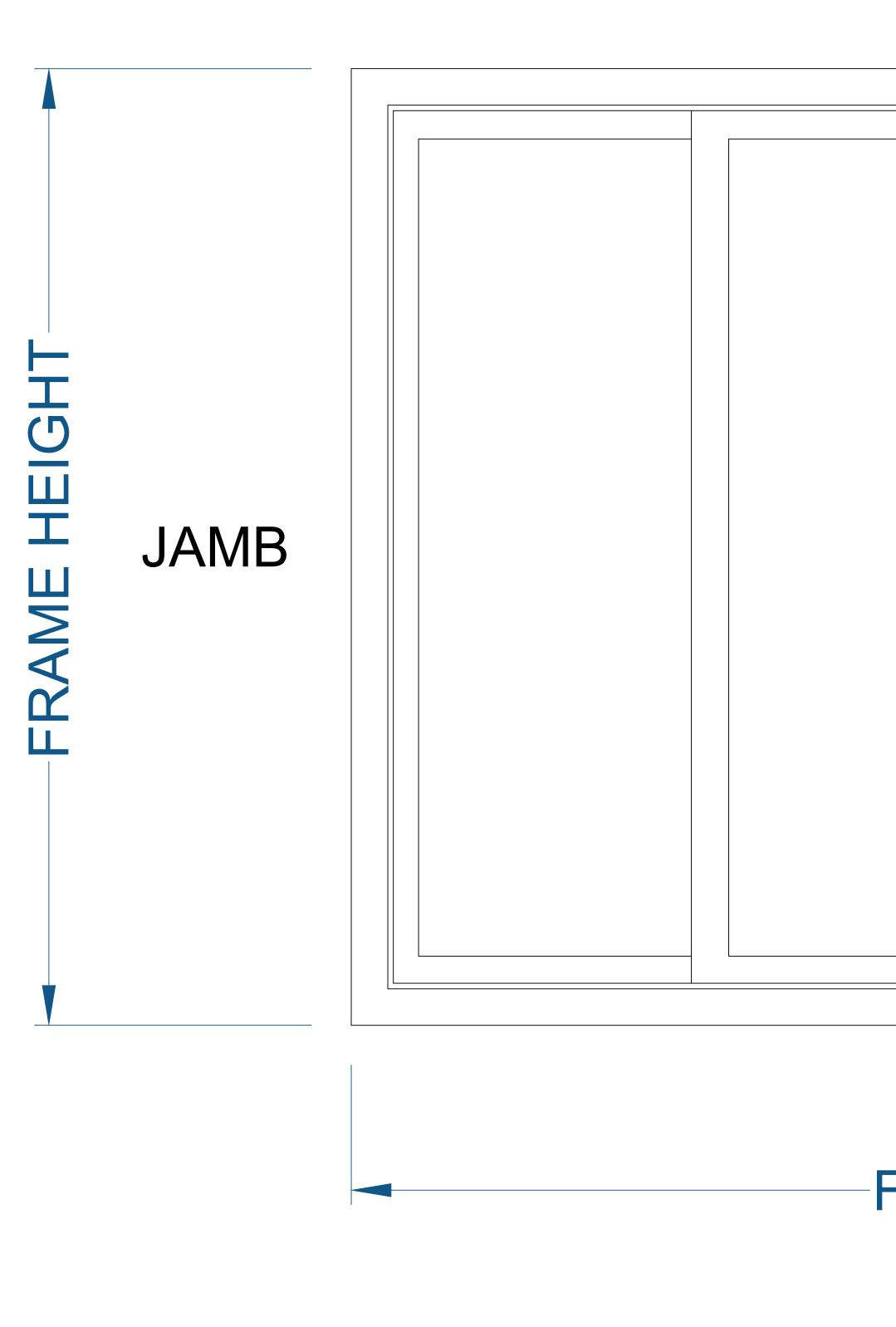
PT 8020 TYP. FIBERGLASS FRAME

-PT 8004 TYP. FIBERGLASS SASH (MEETING RAIL)

PT 8003 TYP. FIBERGLASS SASH

JRATION: SLIDER		Fi Cor	berFra	me	COMFORT L 5500 ENTER TOLEDO, OF	PRISE BLVD.		
			ASS WINDOWS, PATIO DOORS, SI	UNROOMS & STOREFRONT	419-729-852			
RAWING		THIS DRAWING IS THE PROPERTY OF COMFORT LINE LTD. DESIGN CONCEPTS AND INFORMATION MAY NOT BE REPRODUCED USED OR DISCLOSED WITHOUT THE WRITTEN						
		PERMISSION OF COMFORT LINE LTD.						
		SCALE:	3" = 1' - 0"	PROJECT:	8000 S	LIDER		
		DATE:	2/13/17	QUOTE:	####	SHEET: SI 1 1		
ON	BY	DRAWN BY:	AJL					


8000 SERIES SLIDER - 3 LITE (END VENT) (ELEVATION DRAWING)



NOTE: ELEVATION VIEWED FROM THE OUTSIDE LOOKING IN.

SEE PRODUCT SPECIFICATIONS PAGE FOR COMPLETE PRODUCT DESCRIPTION.

HEAD



SILL FRAME WIDTH

SERIES/CONFIGURATION: 8000 SERIES SLIDER			FiberFrame Comfort Line®		COMFORT LINE LTD. 5500 ENTERPRISE BLVD. TOLEDO, OH 43612		
DRAW	NG TYPE:		FiBERGL	ASS WINDOWS, PATIO DOORS, SI	JNROOMS & STOREFRONT	419-729-852	
	ELEVATION DRAWING		THIS DRAWING IS THE PROPERTY OF COMFORT LINE LTD.				
			DESIGN CONCEPTS AND INFORMATION MAY NOT BE REPRODUCED USED OR DISCLOSED WITHOUT THE WRITTEN PERMISSION OF COMFORT LINE LTD.				
				3" = 1' - 0"	PROJECT:	8000 S	LIDER
			SCALE: DATE:	2/13/17	QUOTE:	####	SHEET: SI 1 2
DATE	REVISION	BY	DRAWN BY:	AJL		mmm	3L1.2

3 LITE WINDOW STYLE
- $(\frac{1}{4}, \frac{1}{2}, \frac{1}{4}, \text{ END VENT})$ SHOWN
- INFORMATION ON SIZING
& OPTIONS AVAILABLE
UPON REQUEST

PT 8002 TYP. FIBERGLASS SASH

PT 8020 TYP. FIBERGLASS FRAME

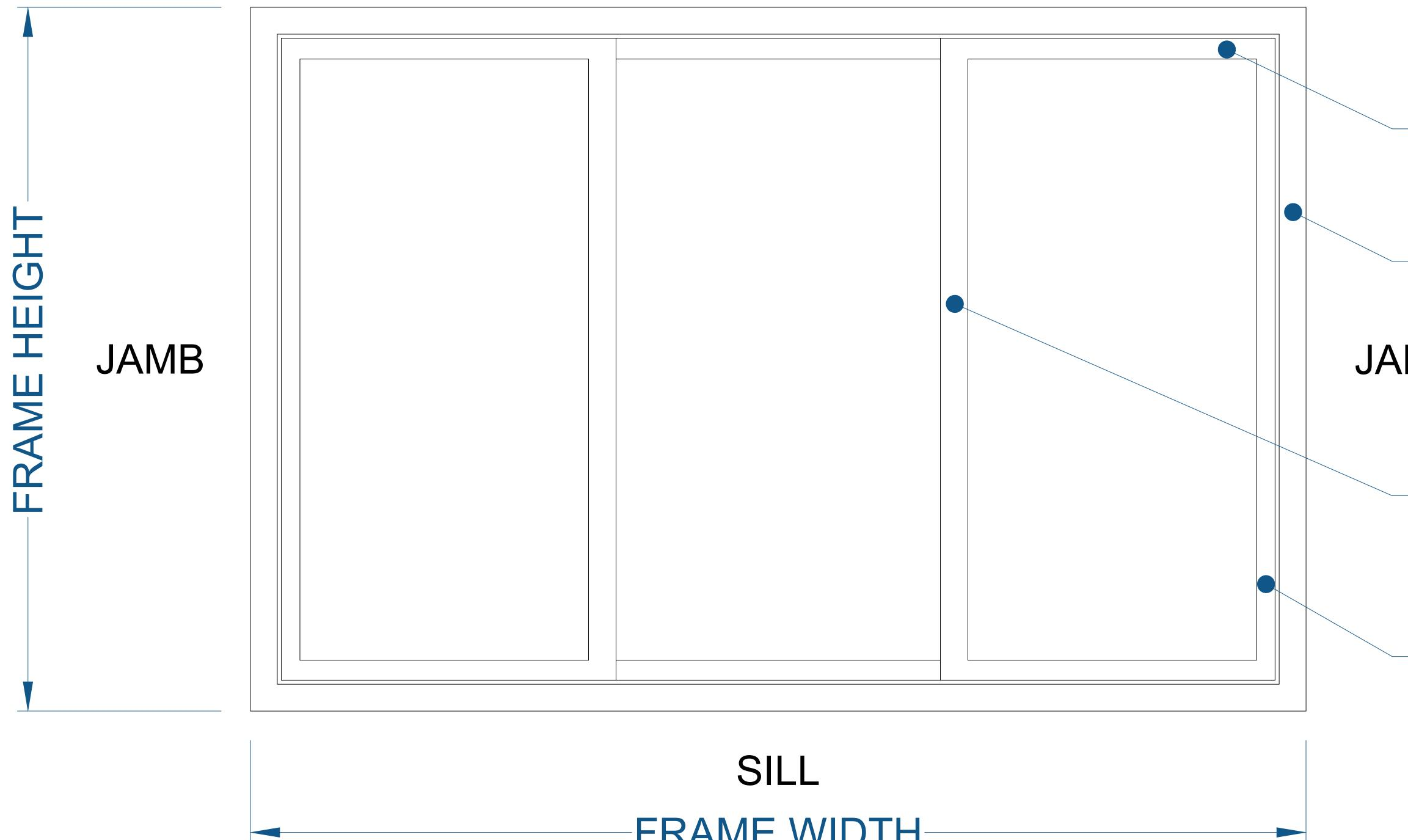
JAMB

PT 8004 TYP. FIBERGLASS SASH (MEETING RAIL)

-PT 8003 TYP. FIBERGLASS SASH

8000 SERIES SLIDER - 3 LITE (CENTER VENT)

(ELEVATION DRAWING)



NOTE: ELEVATION VIEWED FROM THE OUTSIDE LOOKING IN.

SEE PRODUCT SPECIFICATIONS PAGE FOR COMPLETE PRODUCT DESCRIPTION.

HEAD

FRAME WIDTH

SERIES/CONFIGURATION: 8000 SERIES SLIDER DRAWING TYPE: ELEVATION DRAWING

DATE

REVISION

<u>3 LITE WINDOW STYLE</u> - ($\frac{1}{3}, \frac{1}{3}, \frac{1}{3}$, CENTER VENT) SHOWN - INFORMATION ON SIZING & OPTIONS AVAILABLE UPON REQUEST
PT 8002 TYP. FIBERGLASS SASH
PT 8020 TYP. FIBERGLASS FRAME
MB
——PT 8004 TYP.

FIBERGLASS SASH (MEETING RAIL)

-PT 8003 TYP. FIBERGLASS SASH

> **FiberFrame**[™] **Comfort Line®**

COMFORT LINE LTD. 5500 ENTERPRISE BLVD. TOLEDO, OH 43612 419-729-8520

THIS DRAWING IS THE PROPERTY OF COMFORT LINE LTD. DESIGN CONCEPTS AND INFORMATION MAY NOT BE REPRODUCED USED OR DISCLOSED WITHOUT THE WRITTEN PERMISSION OF COMFORT LINE LTD. PROJECT: 8000 SLIDER

SCALE: DATE: BY DRAWN BY: 3" = 1' - 0" 2/13/17 AJL

QUOTE:

####

SHEET: SL1.3