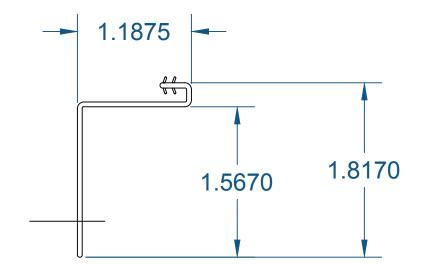


RIGID NAIL FIN

(ACCESSORY PROFILE)

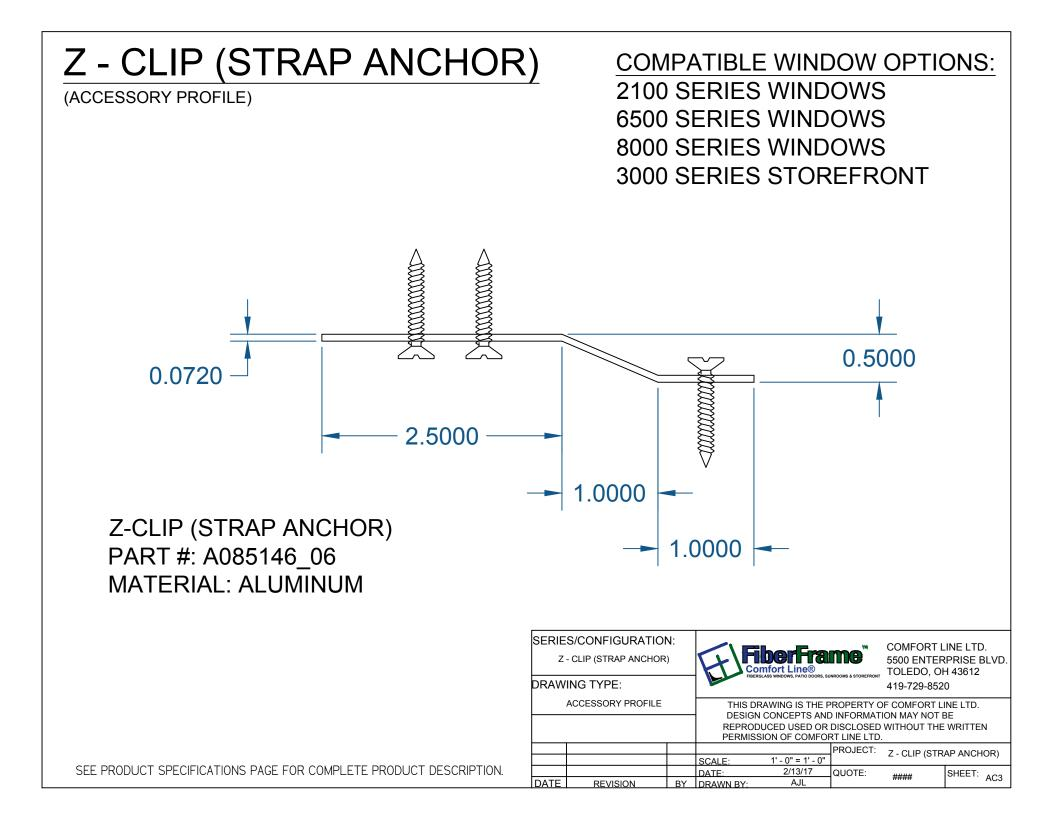
COMPATIBLE WINDOW OPTIONS: 2100 SERIES WINDOWS 6500 SERIES WINDOWS 8000 SERIES WINDOWS

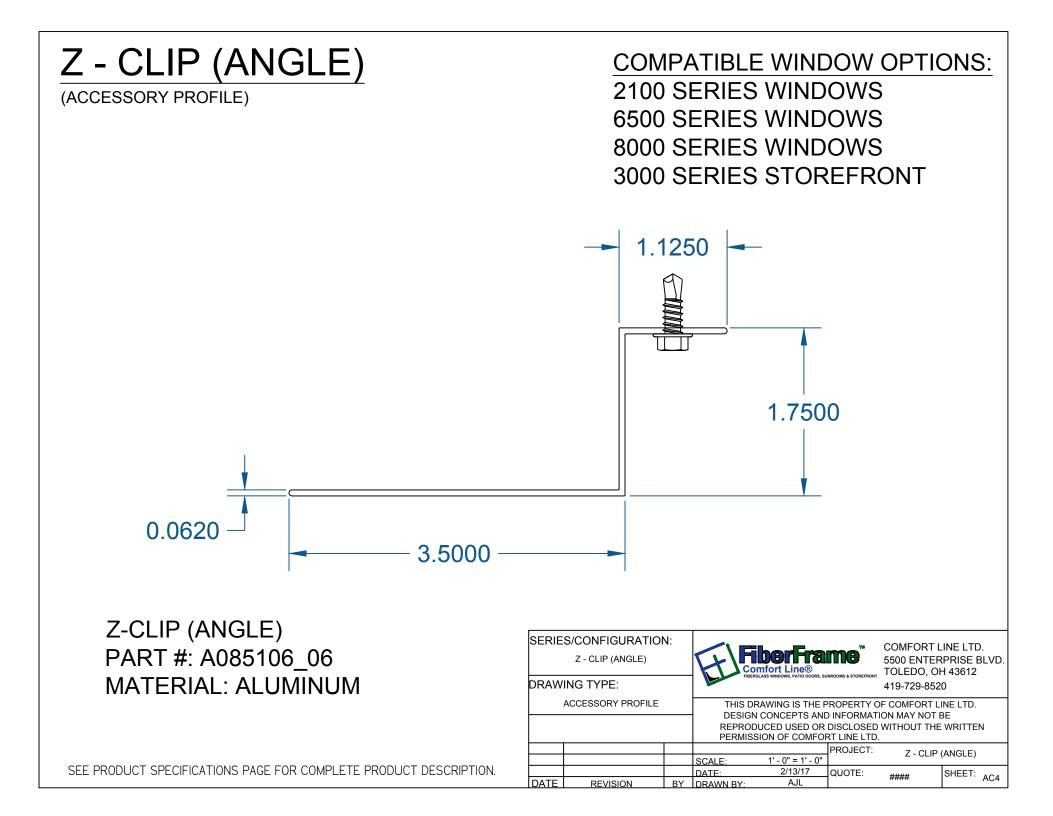


RIGID NAIL FIN PART #: 471_02 MATERIAL: VINYL

	SERIE	S/CONFIGURATION	1:	Cor		COMFORT LINE LTD. 5500 ENTERPRISE BLVD. TOLEDO, OH 43612					
	DRAW	NG TYPE:		FiBERG	LASS WINDOWS, PATIO DOORS, SU	NROOMS & STOREFRONT	419-729-8520				
		ACCESSORY PROFILE		THIS DRAWING IS THE PROPERTY OF COMFORT LINE LTD. DESIGN CONCEPTS AND INFORMATION MAY NOT BE							
						THE WRITTEN					
						PROJECT:	RIGID N	AII FIN			
DN.				SCALE:	1' - 0'' = 1' - 0''						
JIN.	DATE	REVISION		DATE: DRAWN BY:	2/13/17 AJL	QUOTE:	####	SHEET: AC2			

SEE PRODUCT SPECIFICATIONS PAGE FOR COMPLETE PRODUCT DESCRIPTION



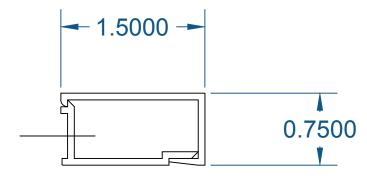


3/4" x 1-1/2" TRIM & CLIP

(ACCESSORY PROFILE)

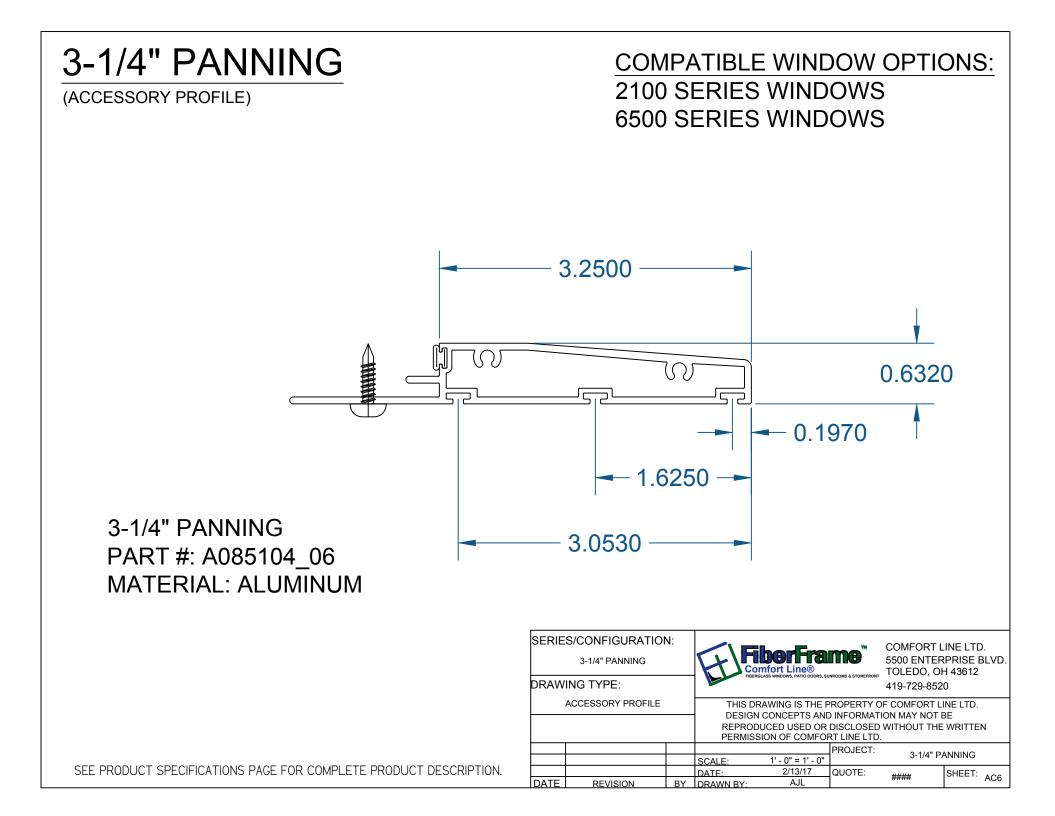
SEE PRODUCT SPECIFIC

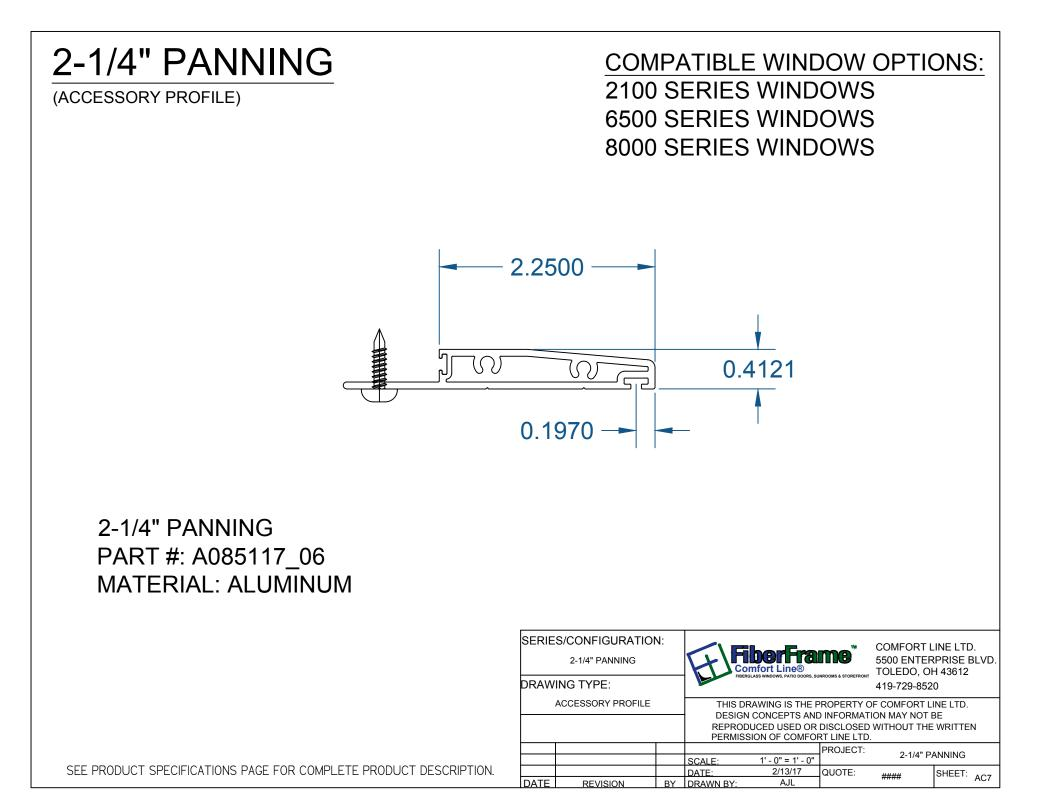
COMPATIBLE WINDOW OPTIONS: 2100 SERIES WINDOWS 6500 SERIES WINDOWS 8000 SERIES WINDOWS 3000 SERIES STOREFRONT



3/4" x 1-1/2" TRIM & CLIP PART #: A085101_06 & A085102_06 MATERIAL: ALUMINUM

	SERIES/CONFIGURATION: 3/4" x 1-1/2" TRIM & CLIP DRAWING TYPE:			Con		me	COMFORT LINE LTD. 5500 ENTERPRISE BLV TOLEDO, OH 43612	
				FiBERGL	LASS WINDOWS, PATIO DOORS, SU	NROOMS & STOREFRONT	419-729-852	
	ACCESSORY PROFILE			-	AWING IS THE F			
				REPRODU		DISCLOSED	WITHOUT THE WRITTEN	
				SCALE:	1' - 0" = 1' - 0"	PROJECT:	3/4" x 1-1/2"	TRIM & CLIP
ATIONS PAGE FOR COMPLETE PRODUCT DESCRIPTION.				DATE:	2/13/17	QUOTE:	####	SHEET: AC5
	DATE	REVISION	BY	DRAWN BY:	AJL			7.00

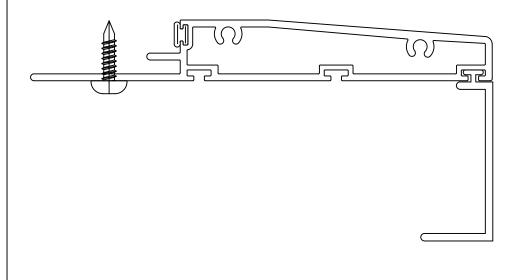


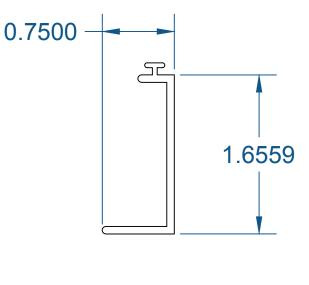


PANNING SILL EXTENSION

(ACCESSORY PROFILE)

ATTACHED TO PANNING





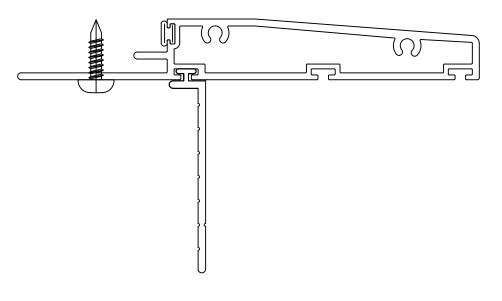
PANNING SILL EXTENSION PART #: A085108_06 MATERIAL: ALUMINUM

	SERIES/CONFIGURATION: PANNING SILL EXTENSION			FiberFrame			COMFORT I 5500 ENTER TOLEDO, O	RPRISE BLVD.
	DRAWI	ING TYPE:		FIBER	IGLASS WINDOWS, PATIO DOORS, SU	NROOMS & STOREFRONT	419-729-852	
	ACCESSORY PROFILE			-			OF COMFORT LINE LTD. TION MAY NOT BE	
				REPROD	DUCED USED OR SION OF COMFOR	DISCLOSED	WITHOUT THE	
				SCALE:	1' - 0" = 1' - 0"	PROJECT:	PANNING SIL	L EXTENSION
SEE PRODUCT SPECIFICATIONS PAGE FOR COMPLETE PRODUCT DESCRIPTION.				DATE:	2/13/17	QUOTE:	####	SHEET: AC8
	DATE	REVISION	BY	DRAWN BY:	AJL			

PANNING NAIL FLANGE/SILL EXTENDER

(ACCESSORY PROFILE)

ATTACHED TO PANNING



PANNING NAIL FLANGE/SILL EXTENDER PART #: A085107_06 MATERIAL: ALUMINUM

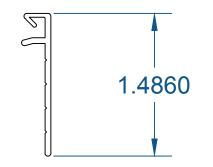
		S/CONFIGURATION	 Col	berFra		COMFORT L 5500 ENTER TOLEDO, OF	PRISE BLVD.				
	DRAW	ING TYPE:	- Hours			419-729-8520					
		ACCESSORY PROFILE	THIS DRAWING IS THE PROPERTY OF COMFORT LINE LTD.								
			DESIGN CONCEPTS AND INFORMATION MAY NOT BE REPRODUCED USED OR DISCLOSED WITHOUT THE WRITTEN PERMISSION OF COMFORT LINE LTD.								
					PROJECT:	PANNING NAIL					
SCRIPTION.			SCALE: DATE [.]	<u>1' - 0" = 1' - 0"</u> 2/13/17	QUOTE:						
	DATE	REVISION	DRAWN BY:	AJL	GOOTE.	####	SHEET. AC9				

SEE PRODUCT SPECIFICATIONS PAGE FOR COMPLETE PRODUCT DESCRIPTION

HEAD/SILL/JAMB EXPANDER

(ACCESSORY PROFILE)

COMPATIBLE WINDOW OPTIONS: 2100 SERIES WINDOWS 6500 SERIES WINDOWS 8000 SERIES WINDOWS



HEAD/SILL/JAMB EXPANDER PART #: 815_02 MATERIAL: VINYL

	SERIES/CONFIGURATION: HEAD/SILL/JAMB EXPANDER			FT S		me	COMFORT L 5500 ENTER TOLEDO, OF	PRISE BLVD.
	DRAW	NG TYPE:		PIBE	PibergLass windows, PATIO DOORS,		419-729-8520	0
	ACCESSORY PROFILE			-	RAWING IS THE P			
				REPROL		DISCLOSED	D WITHOUT THE WRITTEN	
				SCALE:	1' - 0" = 1' - 0"	PROJECT:	HEAD/SILL/JAN	1B EXPANDER
SEE PRODUCT SPECIFICATIONS PAGE FOR COMPLETE PRODUCT DESCRIPTION.	DATE	REVISION		DATE:	2/13/17 AJL	QUOTE:	####	SHEET: AC10